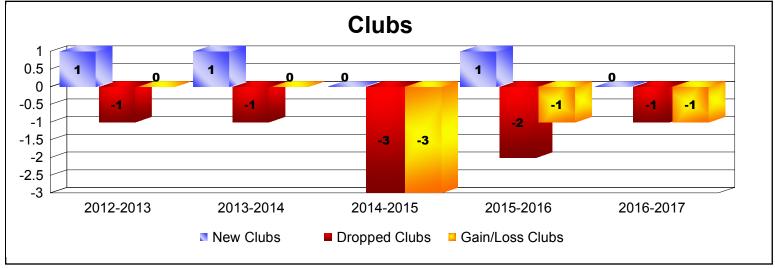
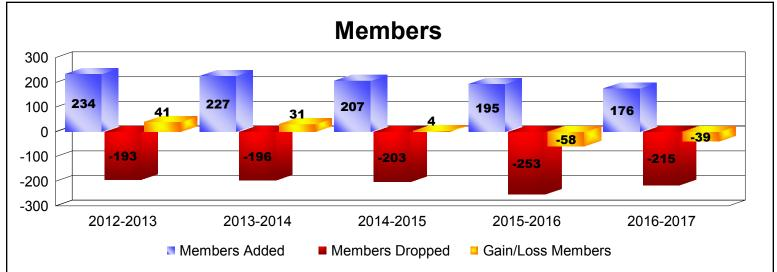
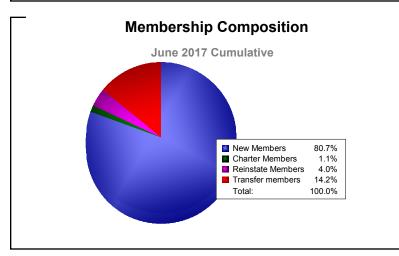
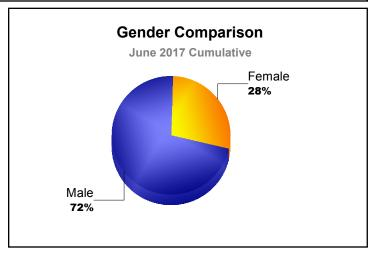
District 201N1 As of June 2017 Cumulative

Year	New Clubs	Dropped Clubs	Gain/ Loss Clubs	New Members	Charter Members	Reinstate Members	Transfer Members	Total Member Added	Total Members Dropped	Gain/ Loss Members
2012-2013	1	-1	0	160	29	21	24	234	-193	41
2013-2014	1	-1	0	176	22	3	26	227	-196	31
2014-2015	0	-3	-3	181	2	8	16	207	-203	4
2015-2016	1	-2	-1	135	30	5	25	195	-253	-58
2016-2017	0	-1	-1	142	2	7	25	176	-215	-39
Average	1	-2	-1	159	17	9	23	208	-212	-4









MBR0065 Page 1 of 1 7/21/2017 12:49:53PM